CORA BIKE RACK

PRODUCT SPECIFICATION SHEET

E3VR-45

- The E3VR-45L and E3VR-45R provide angled vertical parking to reduce the distance a bicycle extends from the wall or mounting post
- · Ideal for narrow bike parking areas where normal 90 degree racks will not fit
- Bikes will enter this rack either left or right of centre
- The rack can be mounted directly to existing walls or to the E3VR-P mounting post

ANGLED VERTICAL BIKE RACK FOR NARROW AREAS













SPECIFICATIONS

| Capacity | Finish | Fixings | Assembly | Construction | Compliance |
|-----------------|--|--|--|----------------------------------|------------------------------|
| 1 bike per rack | Cora yellow powder coat (ex stock) or select from Cora colour range | 3 x M8 x 40mm pin head torx security screws with tool, washers and wall plugs included | Supplied fully welded and assembled (E3VR-P required for post mount option) | Mild steel / 16mm CHS x 1.2mm | AS2890.3 (2015) compliant |

CORA BIKE RACK

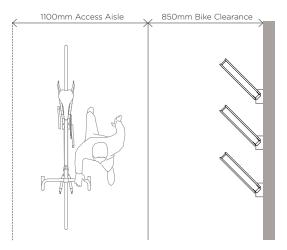
PRODUCT SPECIFICATION SHEET

E3VR-45

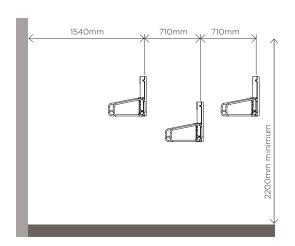
WALL MOUNTED BIKE RACK LAYOUT GUIDE

To comply with AS2890.3 (2015), minimum spacing between rack centres must be:

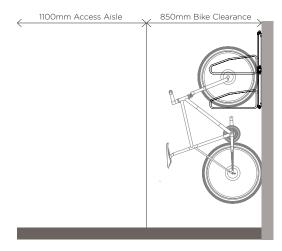
> 710mm if adjacent racks are offset in height by 300mm (this creates a 500mm envelope width)



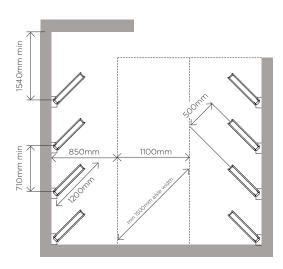
TOP VIEW



FRONT VIEW STAGGERED RACKS



SIDE VIEW



TOP VIEW STAGGERED RACKS

Refer to Installation Instructions sheet for specific installation and assembly guidelines. Racks should **NOT** be installed based on this sheet alone.

CORA BIKE RACK

PRODUCT SPECIFICATION SHEET

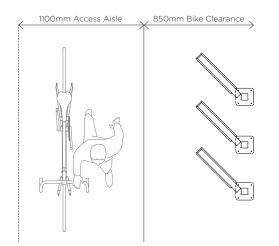
E3VR-45

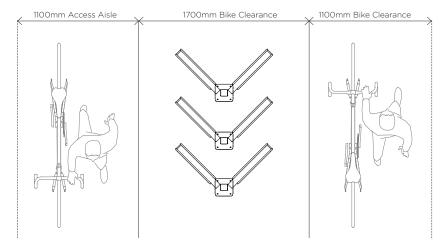
POST MOUNTED BIKE RACK

LAYOUT GUIDE *E3VR-P POST REQUIRED

To comply with AS2890.3 (2015), minimum spacing between rack centres must be:

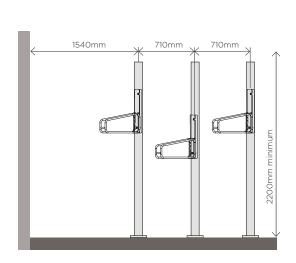
> 710mm if adjacent racks are offset in height by 300mm (this creates a 500mm envelope width)



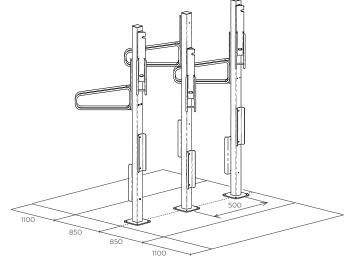


TOP VIEW SINGLE SIDED

TOP VIEW DOUBLE SIDED







PERSPECTIVE VIEW DOUBLE SIDED RACKS

Refer to Installation Instructions sheet for specific installation and assembly guidelines. Racks should **NOT** be installed based on this sheet alone.



sales@cora.com.au www.cora.com.au