
CORA BIKE RACK

PRODUCT SPECIFICATION SHEET

CWR1 WALL MOUNTED BIKE RACK

- Makes the most of challenging and unused wall areas by providing a secure anchor point for bikes to lock to
- The bicycle simply leans against the wall and locks to the secure CWR1

A SIMPLE HORIZONTAL WALL MOUNTED BIKE LOCK



DESIGNED FOR BIKES WITH —







SPECIFICATIONS

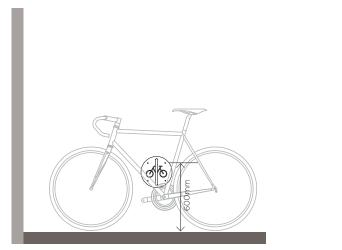
Capacity	Finish	Fixings	Assembly	Construction	Compliance
Single side access - 1 bike	In Stock - 304 Stainless Steel In Stock - Blue Powder Coat Option - Colour Powder Coat (Cora standard colour range)	4 x M8 x 40mm pin head torx security screws with tool, washers and nylon wall plugs	Supplied fully welded and assembled	Heavy duty high quality steel or 304 stainless steel 15mm x 1.6mm pipe with 6mm base plate	AS2890.3 (2015) compliant

CORA BIKE RACK

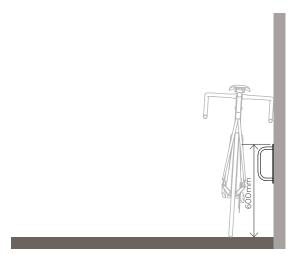
PRODUCT SPECIFICATION SHEET

CWR1 RACK LAYOUT GUIDE


CWR1 MOUNTING HEIGHT - To comply with AS2890.3 (2015) CWR1 racks should be mounted with the spacings shown.



FRONT VIEW



SIDE VIEW



FRONT VIEW - MULTIPLE RACKS

Refer to Installation Instructions sheet for specific installation and assembly guidelines. Racks should **NOT** be installed based on this sheet alone.



sales@cora.com.au www.cora.com.au